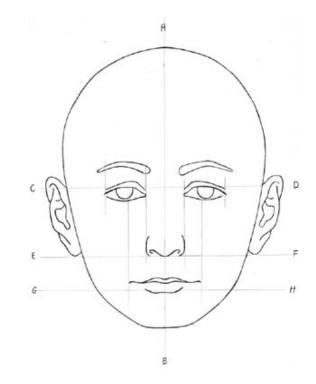

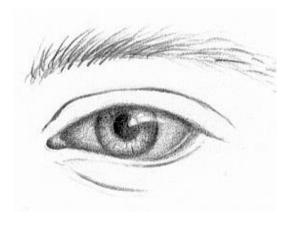
Name _____ Class Period _____ Facial Proportions Worksheet




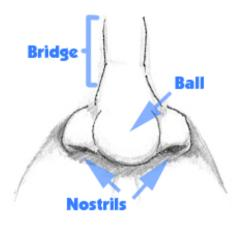
In the box above copy the facial drawing next to it. (Be sure to put in the measuring lines.)






In the box above copy the eye that is next to it.






In the box above copy the nose that is next to it.



In the box above copy the mouth that is next to it.





Now try this drawing in the box.